

Montana DWSAC Briefing





Don Britton
NWS Great Falls





Montana: Summer (Jul-Sep) 2023



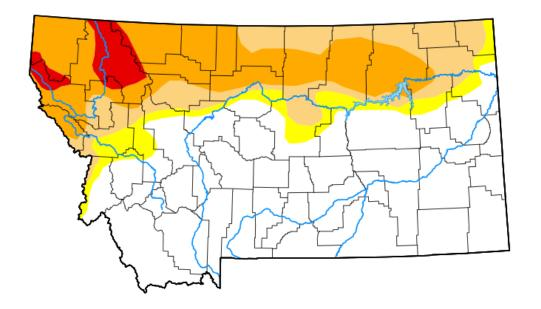
Average Temperature ranked 11th warmest on record

Avg Temp	Historical Climate Mean	Departure
64.3°F	61.2°F	3.1°F

Precipitation: "Near Normal"

Precip	20 th Century Average	Departure
4.26"	4.35"	-0.09"





Map released: Thurs. October 12, 2023

Data valid: October 10, 2023 at 8 a.m. EDT

Intensity

None

D0 (Abnormally Dry)

D1 (Moderate Drought)

D2 (Severe Drought)

D3 (Extreme Drought)

D4 (Exceptional Drought)

No Data

Authors

United States and Puerto Rico Author(s):

Brad Pugh, NOAA/CPC

Pacific Islands and Virgin Islands Author(s):

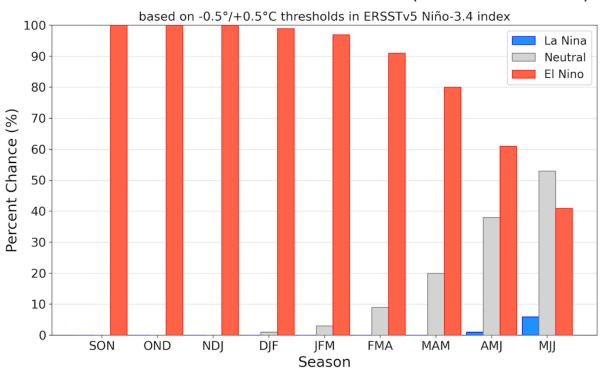
Anthony Artusa, NOAA/NWS/NCEP/CPC



ENSO

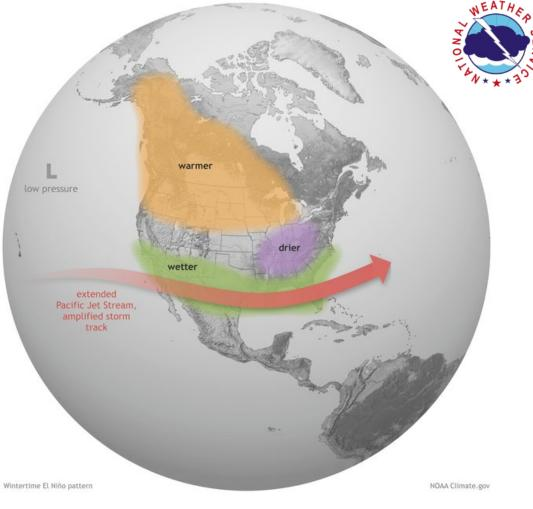


Official NOAA CPC ENSO Probabilities (issued Oct. 2023)





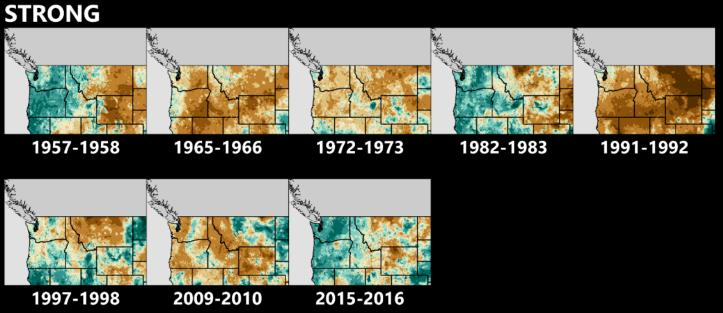
El Nino Effects







EL NIÑO EVENTS (DJF): PRECIPITATION







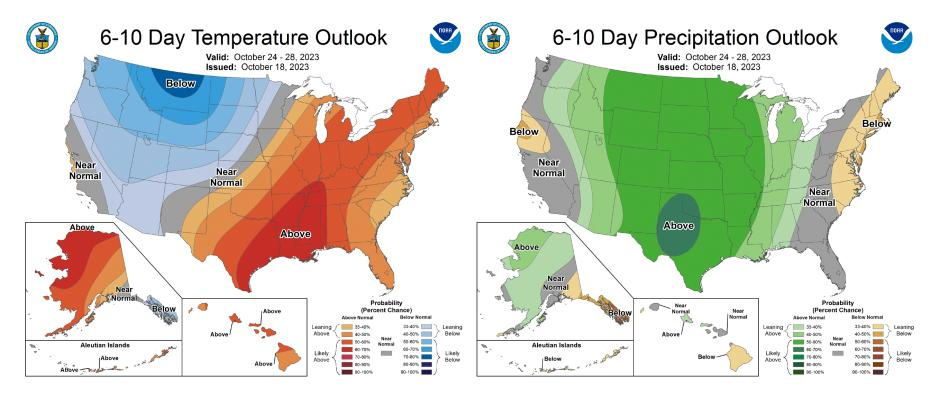


- Typically experience "not as cold" and "not as snowy" winters
- We may still see frigid temperatures at times
- We may still see heavy snow at times
- Remember, even one winter storm can result in major impacts



6 to 10 Day Outlook

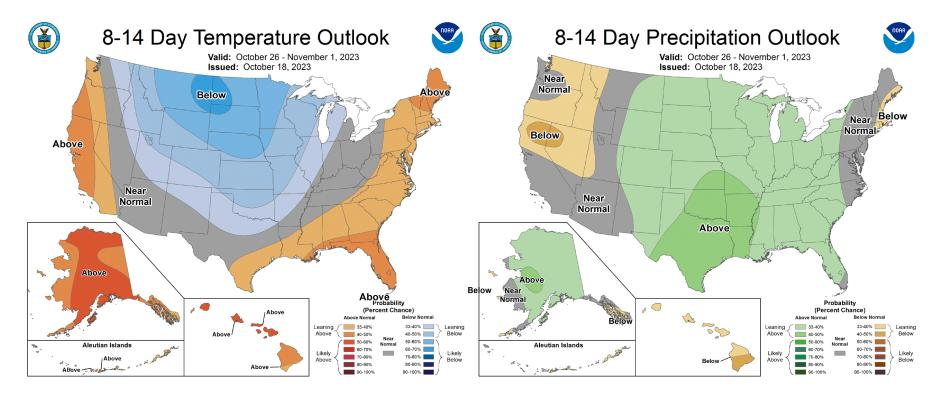






8 to 14 Day Outlook

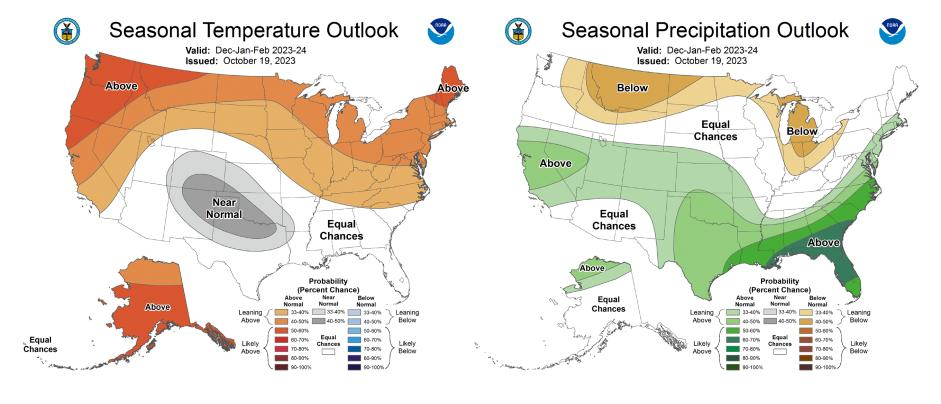






Core Winter Outlook

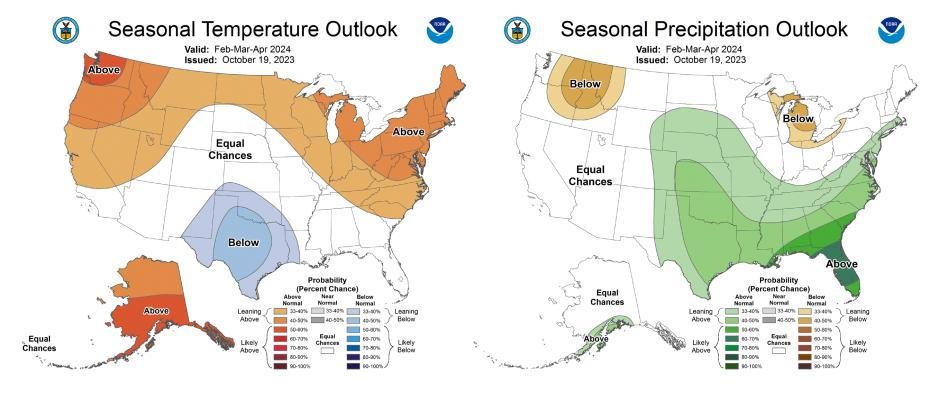






Late Winter Outlook







Early Spring Outlook



